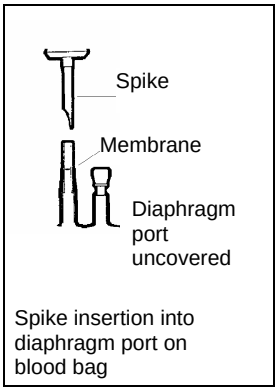

Fig. 1a

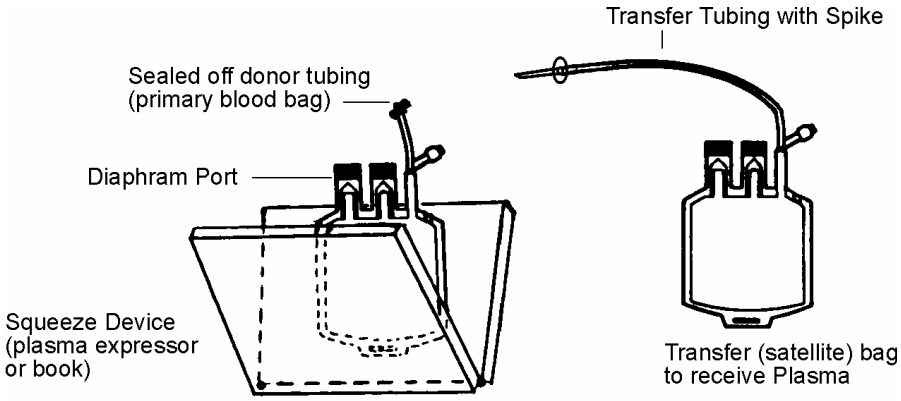

Figure 1. Plasma can be expressed from whole blood once the red cellsare settled out. A home made plasma press can be made with plastic,smooth plywood, or a large book. Entry into the port by the spike on the transfer bag is shown in figure 1a.

TUBING SEALING

1. Fold tubing tightly. Place a sealing clip over the tubing between serial numbers (if the bag tubing is serialized).

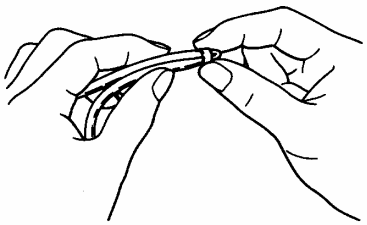

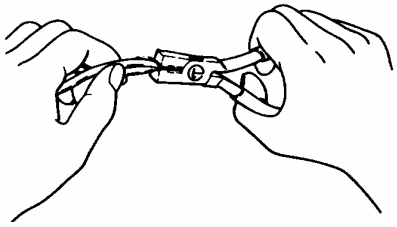

2. Squeeze the clip on the tubing by crimping with a hand sealer or pliers.

3. Tubing can be severed once both parts of the transfer tubing is sealed.

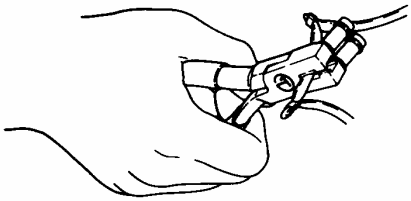

© Copyright 2000, Animal Blood Bank®, All Rights Reserved